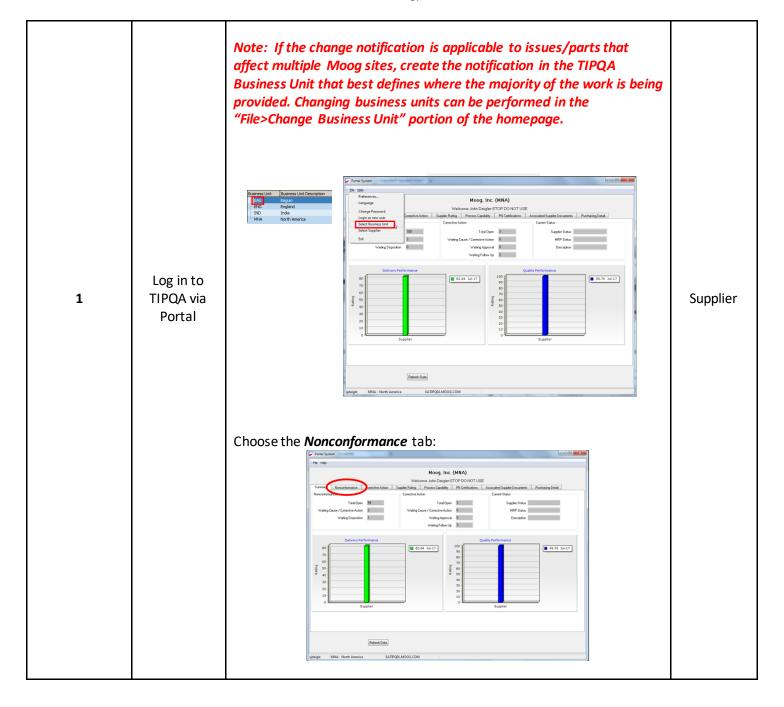
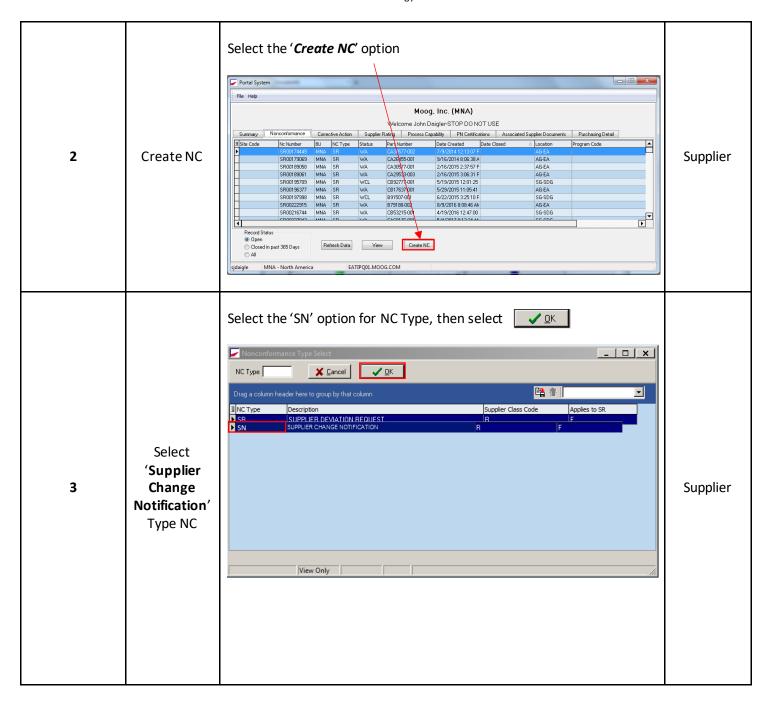
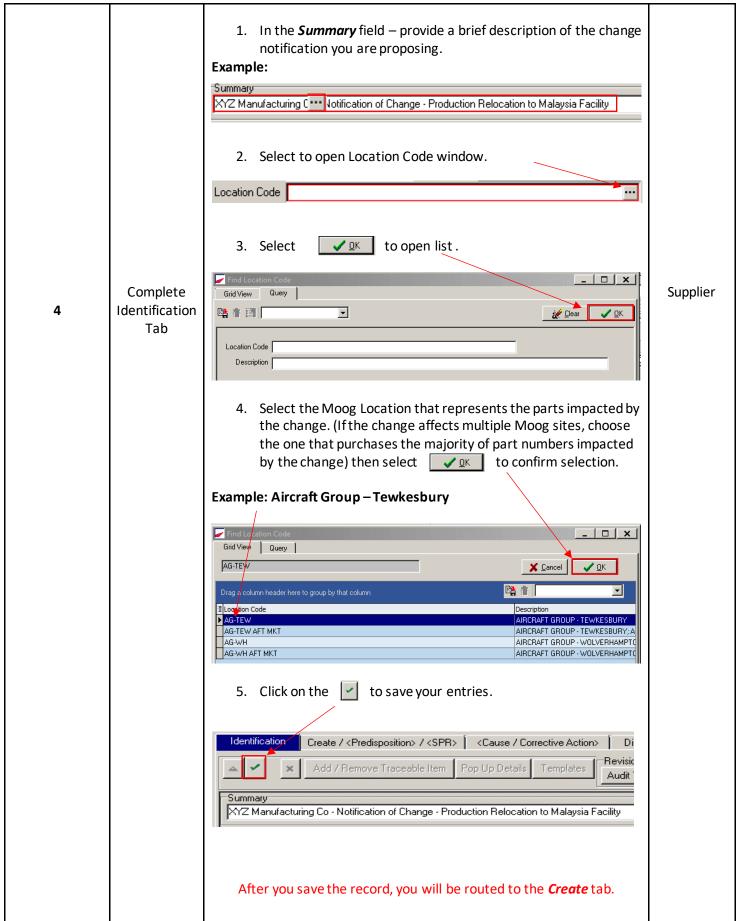
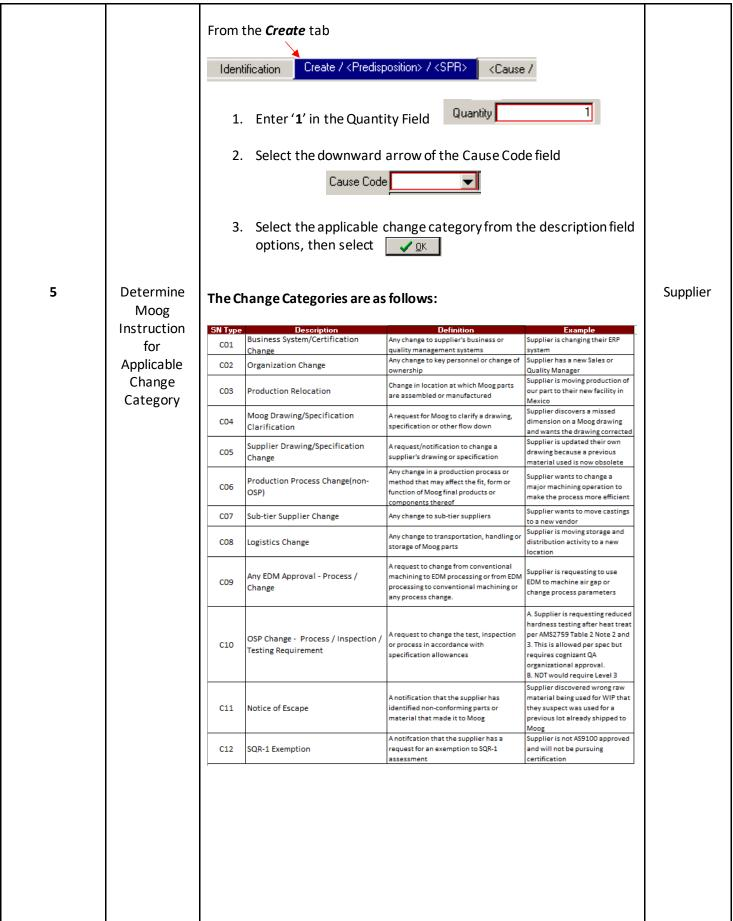
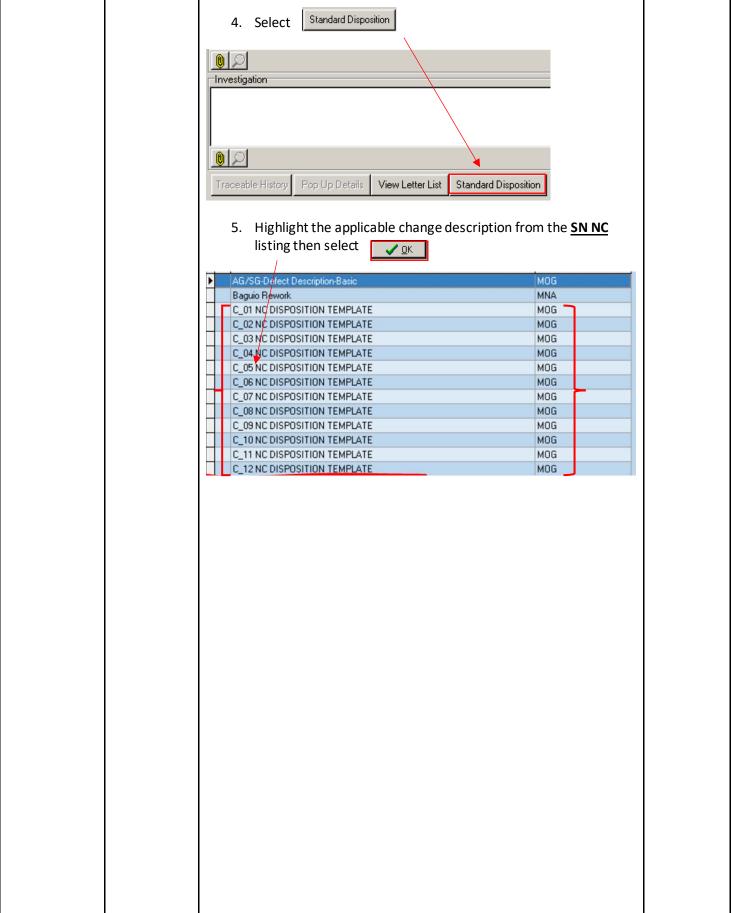
STANDARD WORK – PROCESS INSTRUCTION SHEET							
TITLE	How to Raise a Supplier Change		DEPARTMENT	y Chain			
	Notification in TIPQA						
SUBTITLE	Supplier Change Notification		TEAM COMPOSITION				
	Process						
DATE	February 3, 2023		John Daigler, John Tetlow, Jimmy Fitzp	Feely, Jay			
REV	5		Sollecito, Maria Foster				
AUTHOR	K.Pingrey						
BASIC PROCESS		lard Work instructions for Moog suppliers on how to raise a change notification via the					
DESCRIPTION	Nonconforma	nce module					
STEP#	STEP/		INSTRUCTIONS		FUNCTION		
SIEF#	IMAGE		INSTRUCTIONS		PONCTION		
Supplier Instru							
- Сирриский и		As stated in Moog'	s Supplier Quality Requirements (SQR 1)	<u>:</u>			
1	As stated in Moog's Supplier Quality Requirements (SQR 1): "Suppliers shall use the electronic TipQA SN type nonconforma accessible through the Supplier Portal, to notify Moog of chan organization, business system, product design or specification, manufacturing location or process definition not requested by Such notification must be given as early as practicable, and she clearly describe the change or changes that are being propose Production location changes will be managed according to Mosupplier Led Transfer Process. Moog reserves the right to request approval of any changes prior to the supplier shipping any production of any changes prior to the suppliers must not ship any until so authorized." The following steps will assist you in complying with SQR 1 as to change notifications. Log-in to your TIPQA user account (provided by Moog) Choose Portal System: Enter your User ID and Password: User Login Dalog. Enter your User ID and Password:		nanges in ion, by Moog. I should osed. Moog's equire oroduct to iny product	Supplier			

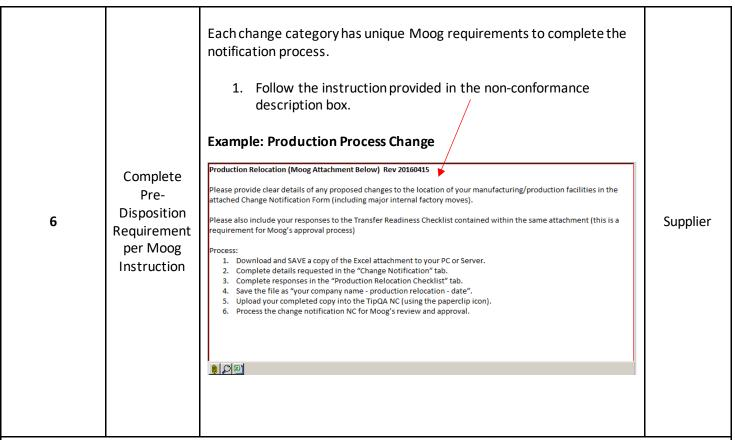








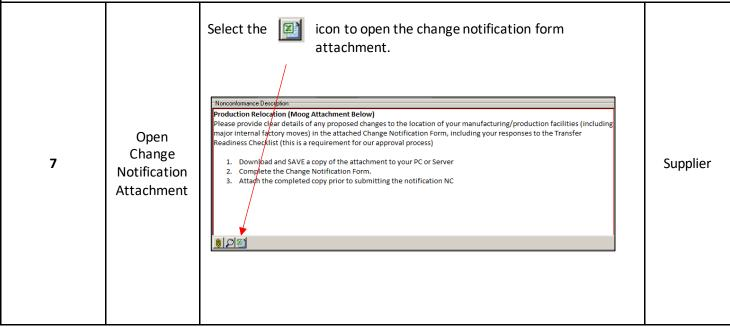




C03 Production Relocation, C06 Production Process Change, C07 Sub-tier Supplier Change and C09 EDM Process Approval require a standard Excel spreadsheet to be filled out and attached to the NC.

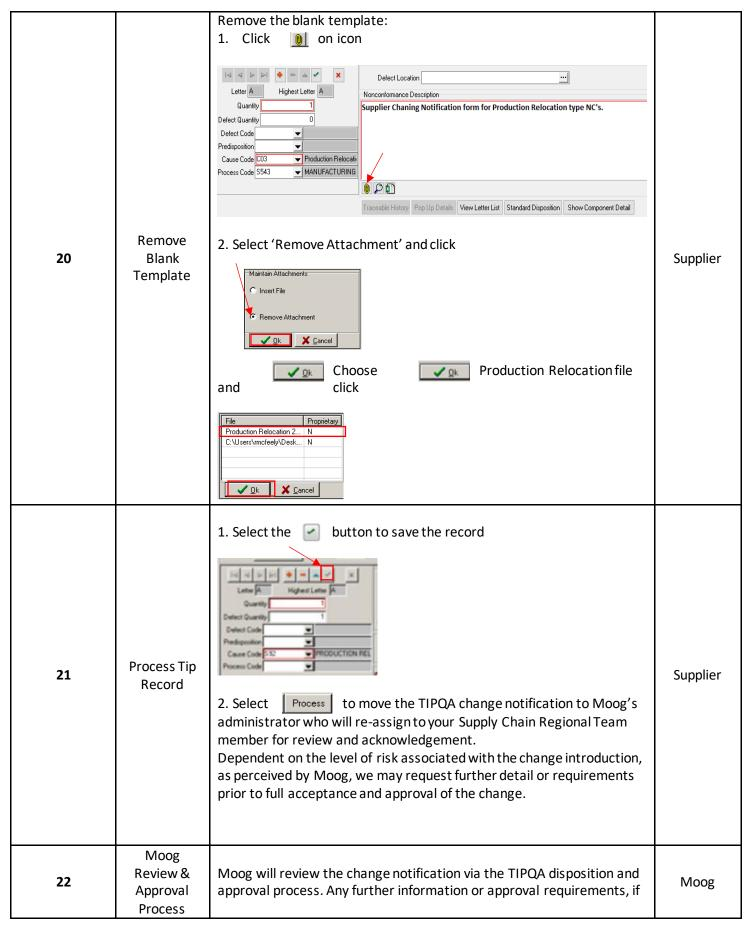
This is so Moog can share the information with our customers if required, and assign appropriate resources and risk management criteria to the change process.

The following Instruction represents the additional requirement of completing the Excel attachment, using a Production Relocation change notification for example.



8	Open File to Add required Change Information	SECTION 1: TO BE COMPLETED BY THE SUPPLIER Moog First Tier Supplier Jompany Name: Moog Vendor Code: Jontact Name: Phone Number: Email Address: Description of the proposed change INITIAL ASSE ARESPONSE IS REQUIRED TO ALL QUESTIONS - Choose of Question I is the change the relocation of the manufacturing facility / plant? Is the change the relocation of emissing, or implementation of new equipment within current facility / plant? Is the change the relocation of emissing, or implementation of new equipment within current facility / plant? Is the change the application of new capability or capacity? Will the change include product(s) which requires a fixed method o application of the plant	Name: Location: Name: Location: Location: Name: Location: SSMENT OF TH Respiratorispons manufacturing whod, or complex f manufacture to be in the last 12 product(s) and in the method? g of supply? sed source? urce? hinical requirements y element of the safe use of chemica ??	Potential Benefit(s) Select all that apply Cust Delivery E SOURCES OF RIS From the drop down more with	Pro- Use the F Enter I Total number of Product subject to	Supplier Ref No. 0 Date Submitted Date change require oduct Number (s) roduct Number Listing' Part Numbers (Link) product(s) affected of fixed process control		Supplier
16		For production method change changes Moog request the comments: The checklists are based on A will help both parties establis of both project management there is no unplanned disrupt 1. Navigate to the Checklists the complete the province of the change	ges, procompletion are space and risk tion to particular t	e recomm mon unde mitigation roduct sup ab cklist with ne project	ended parstanding consideration consideratio	Checklist. ractices and the leadered, to e es that be ment for the leader to the lea	nd evel nsure	Supplier

17	Save Completed File & update to TipQA system	 Save the file to your PC or server, re-naming as "[supplier name] ITA.xls Attach the populated Change Notification form: Click on icon Select 'Insert File' option Maintain Allachments Insert File Remove Altachment Navigate to where you stored your completed form, select file, and click on 'Open'. 	Supplier
19	Verify File Upload and Attach Additional Information if Applicable	File should now appear in TIPQA as an additional attachment Defect Location Nonconformance Description Supplier Chaning Notification form for Production Relocation type NC's. Defect Quantity Defect Quantity Defect Code Predsposition Cause Code Cause Code Process Code S543 MANUFACTURING Process Code Traceable History Pop Up Details View Letter List Standard Disposition Show Component Detail If applicable repeat step 18 to attach any other supporting materials i.e. formal letter of notification, overview presentation etc.	Supplier



23	Closure Notification	Following the SN-NC closure you will receive the following e-mail notification THIS IS A COMPUTER GENERATED EMAIL. PLEASE DO NOT RESPOND, MAILBOX IS NOT MONITORED. Respond to the person following the "By" in the message below. NC document SN00035104 at status CLS was assigned to 4000369 (Rob McFeely - rmcfeely@moog.com) by 4000369 (Rob McFeely - rmcfeely@moog.com) on 6/17/2016 5:57:17 AM with the following comments: You have subscribed to Nonconformance Document SN00035104. It has been processed to Status CLS. Please take action as required. http://eatipq01?module=NC&recno=SN00035104&bu=ENG Confidentiality Notice: This electronic mail transmission is intended for the use of the individual or entity to which it is addressed and may contain confidential and/or proprietary information belonging to the sender. If you are not the intended recipient, you are hereby notified that any disclosure, use, copying, distribution, or the taking of any action in reliance on the contents of this information is strictly prohibited. If you have received this transmission in error, please notify the sender immediately by e-mail and delete the original message. Thank you for your cooperation.	Supplier
23 (continued)	Closure Notification	Open the SN-NC in TIPQA, and navigate to the 'Closure' tab NonConformance Processing NC Number \$N00035104 Revision Estatus LS Norconforming 1 Assigned To \$000389 Subscabe Modify Key Data Spit NC	Supplier